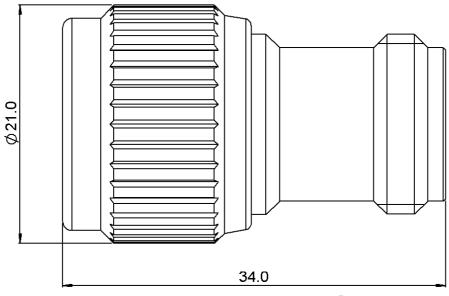
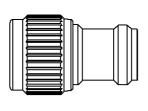
N ATTENUATOR 5 DB 6 GHZ 1W

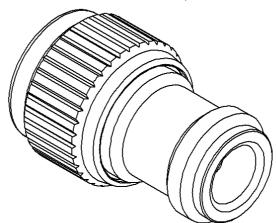
R412.705.124

Series : **ATTENUATOR**





scale 1/1



Il dimensions are in mm.



COMPONENTS	MATERIALS	PLATING(µm)
BODY MALE CENTER CONTACT FEMALE CENTER CONTACT OUTER CONTACT INSULATOR GASKET SUBSTRATE RESISTOR OTHERS PARTS	BRASS BRASS BERYLLIUM COPPER PTFE SILICONE RUBBER ALUMINA THICK FILM	NICKEL 2 GOLD 1 OVER NICKEL 2 GOLD 1 OVER NICKEL 2

Issue: 0828 B

In the effort to improve our products, we reserve the right to make changes judged to be necessary.



N ATTENUATOR 5 DB 6 GHZ 1W

R412.705.124

Series: ATTENUATOR

ELECTRICAL CHARACTERISTICS

Frequency (GHz)	DC - 2	2 - 6
V.S.W.R (≤)	1.20	1.30
Deviation(±dB)	0.30	0.50

DC - 6	GHz
50	Ω
5	dB
100	W
1	W (Free Air Cooled)
	W (Conduction Cooled)
	50

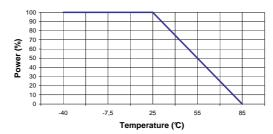
MECHANICAL CHARACTERISTICS

Connectors	N	Male Female	MIL-C 39012
Weight	42,6600 g		_

ENVIRONMENTAL CHARACTERISTICS

Operating temperature range	-40 / +85 °C
Storage temperature range	-40 / +85 °C

Power derating Versus temperature



SPECIFICATION

OTHER CHARACTERISTICS

